## PRODUCT DATA SHEET

## **FTSM**

12G-SDI Optical Extension



## **Revision History**

Version Number	Revision Date	Page	Description of Changes
1.0	Nov.21, 2018	ALL	Initial Version
1.1	Oct .152019	ALL	Renewal Specification
1.2	Jun.17.2021	11,12	Certification of CE, UKCA

#### **PROPRIETARY NOTE**

\*THIS DOCUMENT CONTAINS INFORMATION CONFIDENTAL AND PROPIETARY TO OPHIT CO.,LTD

AND SHALL NOT BE REPRODUCED OR TRANSFERRED TO OTHER DOCUMENTS ORDISCLOSED TO OTHERS

OR USED FOR ANY PURPOSE OTHER THAN THAT FOR WHICH IT WAS OBTAINED WITHOUT THE EXPRESSED

AND WRITTEN CONSENT OF OPHIT INCOPORATION

## **TABLE OF CONTENTS**

1. General Description 4
2. General Specification 4
2.1 Specification
2.2 LED Description
3. Absolute Maximum Ratings 5
4. Electrical Specification 6
4.1 Power Characteristics
4.2 Connector Pin Assignment
5. Mechanical Specification 7
5.1 Transmitter and Receiver Case Dimension
5.2 Design drawing
5.3 Connection
6. Regulatory 8
6.1 EMC & Safety Agency approval
6.1.1 CE-EMC compliance
6.1.2 FCC compliance
7. Packing Information 8
8. RoHS9
9. REACH10
10. CE DoC11
11. UKCA DoC12

#### 1. General Description

FTSM, The FTSM is one of OPHIT's 4K Optical Extender family which converters 12G-SDI video /Audio signals into optical signals for long distance transmission. The FTSM consist of pair Of transmitter, receiver and can transmit up to 12G SDI signals on a single port.

It made in a small size for easy installation and portability. The transmitter and receiver Are same size.

- Transmits very high speed 12G-SDI signals over long distances
   through Optical techniques And it can transmit a maximum 4K Ultra HD resolution.
- 12G-SDI Ultra HD Video signal long distance optical extender
- Supports max resolution 4K 60p
- Supports video pathological patterns for SD-SDI, HD-SDI,
   3G-SDI, 6G-SDI and 12G-SDI
- Maximum transmission distance : Max 5km
- Highest video signal with very low Latency
- SD / HD / 3G / 6G / 12G-SDI SFP Transceiver available
- SMPTE ST-297-2015, ST2081 and ST-2082 Compatible
- Compliant with SFP MSA and SFF-8472 with duplex LC receptacle
- Standalone small box type
- DC 5V Adapter

#### 2. General Specification

#### 2.1 Specification

Parameter	Transmitter	Receiver		
Input Signal	SDI (BNC)	Optical (LC)		
Output Signal	Optical (LC)	SDI (BNC)		
Bandwidth	270Mbps ~ 11.88Gbps			
Maximum Supporting Resolution	12G-SDI (3840x2160 60p)			
Optical Converter	1310nm, 1Ch Transmitter	1310nm, 1Ch Receiver		
Recommended Fiber	Single-mode fiber			
Module Dimension	87.0 x 27.3 x 2	7.0 mm (W x D x H)		
Module Weight	102g	102g		

 $\times$  Internally Multi-mode fiber OM3 cable test passed ( Max Length : 100M ). However, we do not recommend it.

### 2.2 LED Description

LED		Power(Green)	Active(Yellow)
ON	TX	Power In and	Signal Detect and Optical TX OK
ON	RX	Operation Ready	Optical RX OK and Signal Detect
OFF	TX	No Dower	No Signal or Optical TX Error
	RX	No Power	No Signal or Optical RX Error

#### 3. Absolute Maximum Ratings

Parameter	Rating		
Storage temperature	-20°C ~ +70°C Non-Condensing		
Operating temperature	0°C ~ +50°C Non-Condensing		
Transportation temperature	-20°C ~ +70°C Non-Condensing		
Power Supply	-0.3 ~ 5.0 V		
Relative Humidity	10 ~ 80 %		
Lead solder temperature	380°C +/-30°C, 10 seconds		

## NOTICE

Stresses greater than those listed under "Absolute Maximum Ratings" may cause permanent damage to the device. This is a stress rating only and functional operation of the device at these or any other conditions above those indicated in the operations section for extended periods of time may affect reliability.

### 4. Electrical Specification

#### 4.1 Power Characteristics

Parameter		Symbol	Min	Тур	Max	Units	Condition
Р	Supply Voltage (Option External Power)	Vcc		+ 5		V	
LO M E R	Supply Current	Icc		250		mA	Standby
				300			Working
	Power Dissipation	Ро		1.25		10/	Standby
				1.5		W	Working

#### 4.2 Connector Pin Assignment

#### 4.2.1 BNC Connector

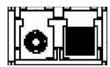


Female Connector <SDI BNC type>

Pin	Signal Assignment
1	1 plus screen

#### 4.2.2 LC Output Connector

#### - TX module



Female Connector
<LC Connector type>

Pin	Signal Assignment	
1	SDI optical output	
2	Not use	

#### - RX module



**Female Connector** 

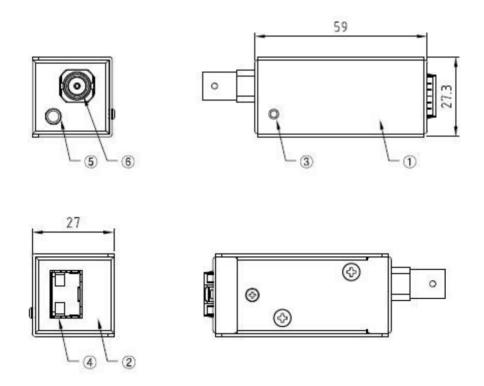
<LC Connector type>

- TX module is using the Left port
- RX module is using the Right port

Pin	Signal Assignment
1	Not use
2 SDI optical input	

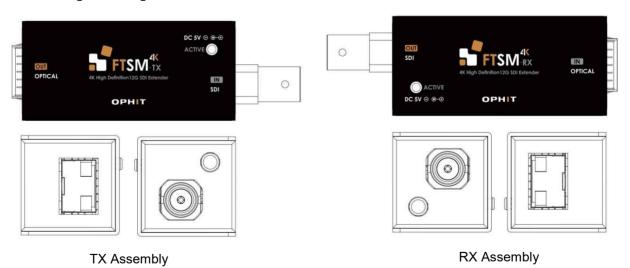
## 5. Mechanical Specification

## 5.1 Transmitter and Receiver Case Dimension



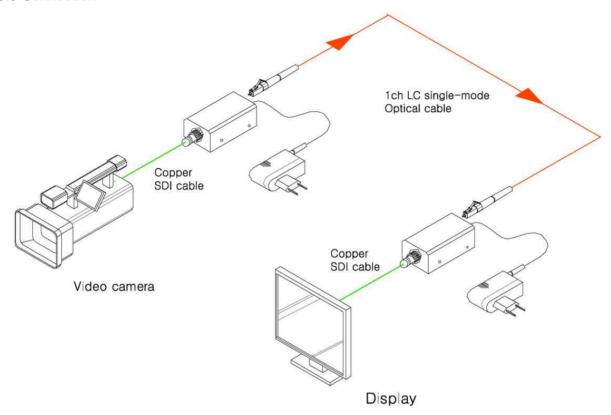
NO	PART NAME	NO	PART NAME	NO	PART NAME
1	TOP CASE	4	OPTICAL MODULE	-	
2	BOTTOM CASE	5	POWER JACK	-	
3	LED INDICATOR	6	BNC CONNECTOR	-	

## 5.2 Design drawing



7

#### 5.3 Connection



## 6. Regulatory

### 6.1 EMC & Safety Agency approval

6.1.1 CE-EMC compliance:

This Product is investigated to EN55032:2015:2015, EN55035:2017, EN61000-3-2:2014 and EN61000-3-3:2013

#### 6.1.2 FCC compliance:

This Product is investigated to FCC 47CFR part 2 and part 15

## 7. Packing Information

Set(Unpacking, FTSM Only)	87.3mm*27.5mm*27.0mm	204.0g
Package(1Set, Inner Box Packing)	242.0mm*185.0mm*70.0mm	660.0g
Package(Multi, 15PCS Packing)	595.0mm*305.0mm*345.0mm	11.0Kg

#### 8. RoHS

OPHIT is fully aware of the requirement under the Restriction of Hazardous Substances in Electrical and Electronic Equipment Directive EU 2015/863(RoHS3), which adds four new restricted substances to the previous Directive 2011/65/EU(RoHS2).

Hereby we guarantee that we do not intentionally use the substances described below and based on third party chemical analysis the thresholds of the substances as indicated are not exceeded for our all products.

Substance	CAS#	RoHS Limity by % (PPM)
Lead (PB)	7439-92-1	0.1% (1000 PPM)
Mercury (Hg)	7439-97-6	0.1% (1000 PPM)
Hexavalent Chromium (CrVI)	15840-29-9	0.1% (1000 PPM)
Polybrominated Biphenyls (PBB)	-	0.1% (1000 PPM)
Polybrominated Diphenyl Ethers (PBDE)	-	0.1% (1000 PPM)
Cadmium (Cd)	7440-43-9	0.01% (100 PPM)
Bis(2-Etylhexyl) phthalate(DEHP)	117-81-7	0.1% (1000 PPM)
Benzyl butyl phthalate(BBP)	85-68-7	0.1% (1000 PPM)
Dibutyl Phthalate(DBP)	84-74-2	0.1% (1000 PPM)
Disobutyl Phthalate(DIBP)	84-69-5	0.1% (1000 PPM)

Banned Substances by RoHS Directive 2011/65/EU+2015/863/EU, EN50581:2012

OPHIT will continue to monitor any new amendments/changes to Directive and subsequently review our all products with regards to compliance. OPHIT will also ensure that any new information is communicated to its customers, suppliers and stakeholders as required.

Signature : Jong-Kook, Moon

Imy Look, Moon Title/Issue date: President/July.22.2019

#### 9. REACH

The European REACH Regulation 1907/2006 on Registration, Evaluation, Authorization, and Restriction of Chemicals(REACH), Annex XV II entered into Force in June 2009, and affects all companies producing. Importing, using, or placing Products on the European market. The aim of the REACH regulation is to ensure a high Level of protection of human health and the environment from chemical substances.

OPHIT Co., Ltd substances management system follow and complies with the current revision of the REACH Regulation on the substances as identified by ECHA(European Chemical Agency).

OPHIT Co., Ltd products are considered articles as defined in REACH Article 3(3). These products/articles under normal and reasonable conditions of use do not have intended release of substances. Therefore the requirement in REACH Article 7(1)(b) for registration of substances contained in these products/articles does not apply.

OPHIT Co., Ltd products/articles, do not contain **Substances of very High Concern** or if there **SVHC** in the product/article, the content is less than the 0.1%(wt/wt) as defined by REACH Article 57, Annex XIV, Directive 67/548/EEC. Therefore the requirement in REACH Article 7(2) to notify ECHA if a product/article contains more than 0.1% wt/wt of an SVHC and tonnage exceeding 1 tone per importer per year is not applicable.

OPHIT's European operations do not manufacture or import chemicals, therefore OPHIT Co., Ltd has no obligation to resister substances.

Jong-Kook, Moon

Long-Kook, Moun

President

OPHIT Co., Ltd ACCEPTS NO DUTY TO NOTIFY USERS OF THIS OF DECLARATION OF UPDATES OR CHANGES TO THIS DECLARATION.



## **Declaration of Conformity**

OPHIT CO., LTD

3F Suntechnovil, 77Deyoung-daero 1471beon-gil, Yongtong-gu, Suwon-city Gyeonggi-do, Korea

EU Authorized Representive: Foreseeson GmbH

Industriestasse 38a, 63150 Heusensramm, Germany(Tel +49(0) 6104-64398-20

Declare under our sole responsibility that the product

Product: 12G-SDI Optical Extension

Model: FTSM

To which this declaration relates in conformity with the following standards or normative documents;

**EMC Part** 

EN 55032: 2015 EN 55035: 2017

EN 61000-3-2: 2014(IEC61000-3-2: 2014) EN 61000-3-3: 2013(IEC61000-3-3: 2013)

#### RoHS

RoHS Directive 2011/65/EU+2015/863/EU

We, the undersigned, hereby declare that the equipment specified above conforms to the above Directive(s)

Manufacture Signature

Date of issue: Jun, 2019

Signature: Jong-Kook, Moon

## **UKCA Declaration of Conformity**

OPHIT CO., LTD

3F Suntechnovil, 77Deyoung-daero 1471beon-gil, Yongtong-gu, Suwon-city Gyeonggi-do,Korea

UK Authorized Representative : Foreseeson UK

1 Wolsey Road, East Molesey Surrey, KT8 9EL

(Tel: +44 (0) 208 546 1047 / Fax: +44 (0) 208 391 4953)

Declare under our sole responsibility that the product

Product: 12G-SDI Optical Extension

Model: FTSM

The objective of the declaration described above is in conformity with the relevant UK Statutory instruments(and their amendments):

2016 No. 1091 The Electromagnetic Compatibility Regulations 2016 2016 No. 1101 The Electrical Equipment Safety Regulations 2016

2012 No. 3032 The Restriction of the Use of Certain Hazardous Substances in Electrical

And Electronic Equipment Regulations 2012

EMC Part

EN 55032:2015

EN 55035:2017

EN 61000-3-2:2014

EN 61000-3-2:2013

RoHS

RoHS Directive 2011/65/EU+2015/863/EU

The technical documentation for the product is available from:

Name: Jason Kwon(e-mail: <u>Jason.kwon@fsmmed.eu</u>)
Address: 1 Wolsey Road, East Molesey Surrey, KT8 9EL

Signed for and on behalf of : Jong-Kook, Moon

Place of Issue: Suwon-city, KOREA

Date of issue: Jan.01.2021

Function: CEQ

Signature: Jang-Kook, Moon